




Bar Light

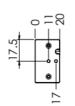
F2DL-Si210x27

Lighting Picture


Lighting Dimension







| Mechanical Information | |
|------------------------------|---------------------------------|
| Casing Material | Aluminium + Diffuser (Optional) |
| Weight | 274g |
| Operating Temperature | 0°C to 40°C, Humidity 20%-85% |
| Storage Temperature | -20°C to 60°C, Humidity 20%-85% |
| Lighting Dimension W x L x H | 35.0 x 220.0 x 20.0 mm |
| IP Rating | N/A |



Unit in mm





| Led Colour Optical Information | WHITE(W) |
|--------------------------------|----------------|
| Wavelength / Color temperature | xy=(0.31,0.32) |
| Illumination (Number of LED) | 210 |
| Illumination Area | 210 x 27mm |
| Led Package | SMD |
| Eye Safety (EN 62471:2008) | Exempt Group |
| Optimal Working Distance | 10 - 100 mm |

| Continuous Mode | Voltage Drive (With resistor) | Current Drive (Without resistor) | |
|------------------------------|-------------------------------|----------------------------------|--|
| | W | W | |
| Supply Voltage To Controller | 24VDC ± 2% | 22VDC ± 2% | |
| Lighting Forward Voltage, Vf | 21.0 V | 21.0 V | |
| Max. Current | 0.60A (MAX) | 0.60A (MAX) | |
| Max. Power | 14.40 W | 13.20 W | |

| Strobe Mode | Voltage Drive | Current Drive | |
|------------------------------|--|------------------|--|
| Strobe wode | W | W | |
| Max. Lighting Supply Voltage | Pulsing at 24VDC to 48VDC, Recommended at 36VDC | Pulsing at 22VDC | |
| Max. Current | 0.6A – 1.50A (MAX) 0.60A – 1.50A (MAX) | | |
| Max. Trigger Pulse Duration | 10 msec | | |
| Duty Cycle | < 10% | | |

| Ordering Part Number | Controller Type Description | | |
|----------------------|----------------------------------|--|--|
| FLDL-TP-Si210x27-W | Voltage Drive | With Resistor | |
| FLDL-1F-31210X21-VV | voltage Drive | (Use in both constant voltage/ current power supply) | |
| FLDL-TP-Si210x27-W-0 | Current Drive | Without Resistor (0 Ohm) (Only use in constant current power supply) | |
| | Current Drive | | |
| | Optional Order: M8 3 Pole (Male) | | |





| Connection | W | | | |
|---------------------------------|-------------|--------|-------------|--|
| Connector Type (Default): | JST SMR-03V | | | |
| | Pin | Signal | Cable Color | |
| | 1 | LED + | Black/White | |
| | 2 | N.C. | | |
| | 3 | LED - | Black | |
| Cable Length out from lighting: | 600 mm | | | |

| Connection | W | | | |
|---------------------------------|--------|------------------|-------------|--|
| Connector Type (Optional): | | M8 3 Pole (Male) | | |
| Pin Configuration: | Pin | Signal | Cable Color | |
| | 1 | LED + | Black/White | |
| 1 (• •) 3 | 4 | N.C. | | |
| | 3 | LED - | Black | |
| Cable Length out from lighting: | 600 mm | | | |

| Additional Information | Details | |
|---|--|--|
| Life span in continuous mode | 20,000 hours | |
| Life span in strobe light mode Lighting drop to 50% intensity (at 25°C ambient temperature) | 50,000 hours | |
| Supply Ripple Voltage | ≤ Vs ± 5% | |
| Reverse Battery Protection | YES | |
| Cooling Method | Natural air-cooling | |
| Additional Cooling Method | Attached to machine part for better heat dissipation | |
| Intensity Controller Selection | PSA-Series, PSD-Series, LIC-Series | |
| CE Conformity | YES | |
| ISO 9001:2015 | MY11/00845 | |





Disclaimer

IMPORTANT NOTICE:

ALL PRODUCT, PRODUCT DATA SHEET AND DATA ARE SUBJECT TO CHANGE WITHOUT NOTICE TO IMPROVE QUALITY, RELIABILITY, FUNCTION, DESIGN OR OTHERWISE.

Other disclaimers:

- 1) FALCON MV (M) SDN.BHD (termed as FALCON), its affiliates, agents, distributors and employees, and all persons acting on its or their behalf (FALCON collectively), disclaim any and all liability for any errors, inaccuracies or incompleteness contained in any datasheet or in any other disclosure relating to any product.
- 2) FALCON makes no warranty, representation or guarantee regarding the suitability of the products for any particular purpose or the continuing production of any product. To the maximum extent permitted by applicable law, FALCON disclaims:
 - (i) any and all liability arising out of the application or use of any product,
 - (ii) any and all liability, including without limitation special, consequential or incidental damages, and
 - (iii) an and all implied warranties, including warranties of fitness for particular purpose, non-infringement and merchantability.
- 3) Information and statements regarding the suitability of products for certain types of applications are based on FALCON's knowledge of typical requirements that are often placed on our products datasheet for generic applications. Such statements or information are not binding statements about the suitability of products for a particular application. It is the customer's responsibility to verify and/or validate that a particular product with the properties described in our product data sheet is suitable for use in a particular application.
- 4) Parameters provided in product datasheets and/or specifications may vary in different applications and performance may vary over time.

 All operating parameters, including typical parameters, must be verified and/or validated for each customer application by the customer's technical experts.
- 5) Except as expressly indicated in writing, FALCON I's products are not designed for use in medical, life-saving, or life-sustaining applications or for any other application in which the failure of the product could result in personal injury or death. Customers using or selling our products not expressly indicated for use in such applications do so at their own risk and agree to fully indemnify and hold FALCON and its distributors harmless from and against any and all claims, liabilities, expenses and damages arising or resulting in connection with such use or sale, including attorneys fees, even if such claim alleges that FALCON or its distributor was negligent regarding the design or manufacture of the part. Please contact authorized FALCON personnel to obtain written terms and conditions regarding products designed for such applications.